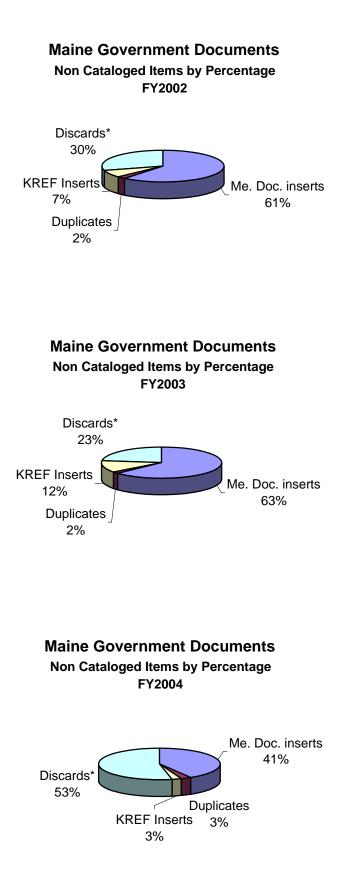
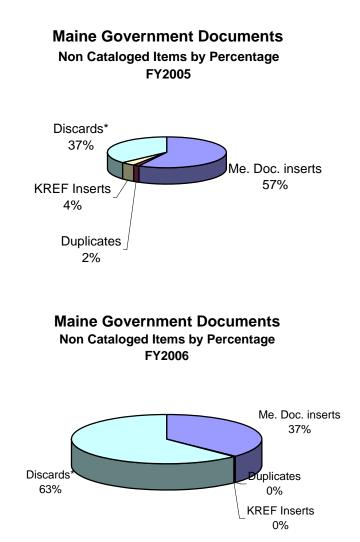
Maine Government Documents

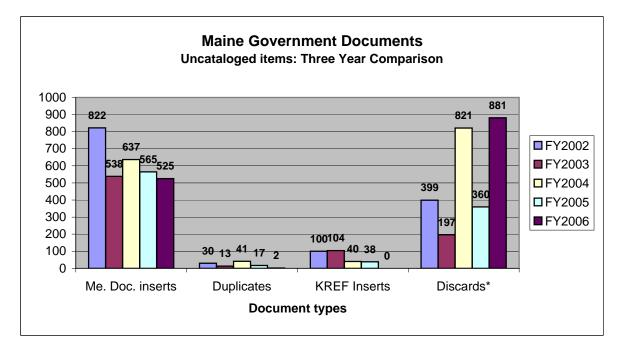
Non-cataloged items

May Jun Jud Aug Sep Oct Nov Dec Jan Feb Mar Apr Totals 33 47 45 11 25 98 75 48 166 123 40 111 822 We. Doc. inserts 0 0 0 0 1 0 42 0 6 144 37 100 Total 34 47 45 17 29 104 144 53 325 150 126 277 1351 FY 2003 Feb Mar Apr Totals 42 30 68 73 54 39 56 28 8 76 64 538 Duplicates May Jun Jun 80 55 13 6 0 13 0 197 Total 146 32 125 51 12 60 39 55 13 56 </th <th></th> <th>FY 200</th> <th>2</th> <th></th>		FY 200	2											
Duplicates KREF Inserts 1 0 0 2 2 1 0 1		May	Jun	Jul	Aug	Sep	Oct	Nov	Dec	Jan	Feb	Mar	Apr	Totals
KREF Inserts 0 0 0 1 0 42 0 6 14 37 100 Discards* 0 0 4 1 5 27 4 157 20 71 110 399 Total 34 47 45 17 29 104 144 53 325 150 126 277 1351 FY 2003 Me. Doc. inserts 0 1 1 0 1 4 0 1 3 335 56 28 8 76 64 538 </td <td>Me. Doc. inserts</td> <td>33</td> <td>47</td> <td>45</td> <td>11</td> <td>25</td> <td>98</td> <td>75</td> <td>48</td> <td>166</td> <td>123</td> <td>40</td> <td>111</td> <td>822</td>	Me. Doc. inserts	33	47	45	11	25	98	75	48	166	123	40	111	822
Discards* 0 0 0 4 1 5 27 4 157 20 71 110 399 Total 34 47 45 17 29 104 144 53 325 150 126 277 1351 FY 2003 Me. Doc. inserts Duplicates 42 30 68 73 54 39 56 28 8 76 64 538 0 1 1 0 1 4 1 0 1 3 113 Item is the image of t	Duplicates	1	0	0	2	2	1	0	1	2	1	1	19	30
Total 34 47 45 17 29 104 144 53 325 150 126 277 1351 FY 2003 Me. Doc. inserts Duplicates KREF Inserts May Lun Jul Aug Sep Oct Nov Dec Jan Feb Mar Apr Totals 1 1 0 1 4 0 1 3 133 SKREF Inserts Discards* 0 1 1 0 1 4 0 1 3 133 144 144 148 15 5 133 56 65 69 53 65 133 58 141 141	KREF Inserts	0	0			1			0					
Me. Doc. inserts May Jun Jul Aug Sep Oct Nov Dec Jan Feb Mar Apr Totals Me. Doc. inserts 0 1 1 0 1 4 1 0 1 3 13 KREF Inserts 0 1 1 0 1 4 1 0 1 3 13 KREF Inserts 0 1 1 0 1 4 1 0 1 3 13 Yet 104 44 88 15 5 13 6 0 13 0 197 Total 146 32 125 162 69 45 73 35 8 90 67 0 852 FY 2004 May Jun Jun Nov Dec Jun Apr Totals Discards* 5 6 3 0 7 1	Discards*	0	0	0	4	1	5	27	4	157	20	71	110	399
Me. Doc. inserts May Jun Jul Aug Sep Oct Nov Dec Jan Feb Mar Apr Totals Me. Doc. inserts 0 1 1 0 1 4 1 0 1 3 13 KREF Inserts 0 1 1 0 1 4 1 0 1 3 13 KREF Inserts 0 1 1 0 1 4 1 0 1 3 13 Yet 104 44 88 15 5 13 6 0 13 0 197 Total 146 32 125 162 69 45 73 35 8 90 67 0 852 FY 2004 May Jun Jun Nov Dec Jun Apr Totals Discards* 5 6 3 0 7 1														
May Jun Jul Aug Sep Oct Nov Dec Jan Feb Mar Apr Totals Duplicates 42 30 68 73 54 39 56 28 8 76 64 538 0 1 1 1 0 1 4 10 1 3 13 VERE Inserts 92 0 12 0 0 0 0 0 0 104 12 1 44 88 15 5 13 6 0 13 0 197 Total 146 32 125 162 69 45 73 35 8 90 67 0 852 FY 2004 May Jun Jun Sep Oct Nov Dec Jan Feb Mar Apr Totals Me. Doc. inserts 43 125 55 12	Total	34	47	45	17	29	104	144	53	325	150	126	277	1351
May Jun Jul Aug Sep Oct Nov Dec Jan Feb Mar Apr Totals Duplicates 42 30 68 73 54 39 56 28 8 76 64 538 0 1 1 1 0 1 4 10 1 3 13 VERE Inserts 92 0 12 0 0 0 0 0 0 104 12 1 44 88 15 5 13 6 0 13 0 197 Total 146 32 125 162 69 45 73 35 8 90 67 0 852 FY 2004 May Jun Jun Sep Oct Nov Dec Jan Feb Mar Apr Totals Me. Doc. inserts 43 125 55 12			-											
Me. Doc. inserts 142 30 68 73 54 39 56 28 8 76 64 538 Duplicates 0 1 1 1 0 1 4 10 1 3 13 MREF Inserts 12 0 0 0 0 0 0 104 Discards* 12 1 44 88 15 5 13 6 0 13 0 197 Total 146 32 125 162 69 45 73 35 8 90 67 0 852 FY 2004 May Jun Jul Aug Sep Oct Nov Dec Jan Feb Mar Apr Totals 43 125 55 12 50 39 55 13 58 65 69 53 637 Duplicates KREF Inserts 13 0 7 2 7 2 3 5 1 0 41 12 140 41 140 140 140 140 140 140 15 160 <t< th=""><th></th><th></th><th></th><th></th><th></th><th></th><th></th><th></th><th></th><th></th><th></th><th></th><th></th><th></th></t<>														
Duplicates KREF Inserts Discards* 0 1 1 1 0 1 3 13 (12) 13 13 (12) 14 1 0 1 3 13 (14) 12 0 0 0 0 0 0 0 0 0 104 12 1 44 88 15 5 13 6 0 13 0 197 Total 146 32 125 162 69 45 73 35 8 90 67 0 852 Me. Doc. inserts Duplicates (XREF Inserts 43 125 55 12 50 39 55 13 58 65 69 53 637 0													Apr	
KREF Inserts 92 0 12 0														
Discards* 12 144 88 15 5 13 6 0 13 0 197 Total 146 32 125 162 69 45 73 35 8 90 67 0 852 FY 2004 Me. Doc. inserts 43 125 55 12 50 39 55 13 58 69 53 637 Quicates 43 125 55 12 50 39 55 10 0 40 23 0 0 0 0 177 0 0 0 40 20 355 19 0 7 13 10 77 145 163 3 9 821 Total 91 486 77 12 64 54 72 109 206 233 73 62 1539 FY 2005 15 2 2 1 1 3 2 0 17 0 38						-	-		-					
Total 146 32 125 162 69 45 73 35 8 90 67 0 852 FY 2004 Me. Doc. inserts 43 125 55 12 50 39 55 13 58 65 69 53 637 Duplicates 43 125 55 12 50 39 55 13 58 65 69 53 637 Duplicates 43 125 55 12 50 39 55 13 58 65 69 53 637 Discards* 20 355 19 0 7 13 10 77 145 163 3 9 821 Total 91 486 77 12 64 54 72 109 206 233 73 62 1539 FY 2005 May Jun Jul Aug Sep Oct Nov Dec Jan Feb Mar Apr Totals <			-								_			
Me. Doc. inserts FY 2004 Me. Doc. inserts 43 125 55 12 50 39 55 13 58 65 69 53 637 Duplicates 5 6 3 0 7 2 7 2 3 5 1 0 41 20 355 19 0 7 13 10 77 145 163 3 9 821 Total 91 486 77 12 64 54 72 109 206 233 73 62 1539 Fy 2005 May Jun Jul Aug Sep Oct Nov Dec Jan Feb Mar Apr Totals 41 79 52 45 38 24 24 33 66 62 47 54 565 0 1 5 2 0 1 1 32 0 0 17 Me. Doc. inserts 41 79 52 45 38 24 24 33 66 51 65 980 <tr< td=""><td>Discards</td><td>12</td><td>1</td><td>44</td><td>88</td><td>15</td><td>5</td><td>13</td><td>6</td><td>0</td><td>13</td><td>0</td><td></td><td>197</td></tr<>	Discards	12	1	44	88	15	5	13	6	0	13	0		197
Me. Doc. inserts FY 2004 Me. Doc. inserts 43 125 55 12 50 39 55 13 58 65 69 53 637 Duplicates 5 6 3 0 7 2 7 2 3 5 1 0 41 20 355 19 0 7 13 10 77 145 163 3 9 821 Total 91 486 77 12 64 54 72 109 206 233 73 62 1539 Fy 2005 May Jun Jul Aug Sep Oct Nov Dec Jan Feb Mar Apr Totals 41 79 52 45 38 24 24 33 66 62 47 54 565 0 1 5 2 0 1 1 32 0 0 17 Me. Doc. inserts 41 79 52 45 38 24 24 33 66 51 65 980 <tr< td=""><td>Total</td><td>1/6</td><td>30</td><td>125</td><td>162</td><td>60</td><td>45</td><td>73</td><td>25</td><td>Q</td><td>90</td><td>67</td><td></td><td>852</td></tr<>	Total	1/6	30	125	162	60	45	73	25	Q	90	67		852
May Jun Jul Aug Sep Oct Nov Dec Jan Feb Mar Apr Totals Duplicates 43 125 55 12 50 39 55 13 58 65 69 53 637 Me. Doc. inserts 23 0 0 0 0 0 17 0 0 0 440 20 355 19 0 7 13 10 77 145 163 3 9 821 Total 91 486 77 12 64 54 72 109 206 233 73 62 1539 Total 91 486 77 12 64 54 72 109 206 233 73 62 1539 Me. Doc. inserts Duplicates Nay Jun Jul Aug Sep Oct Nov Dec Jan Feb Mar Apr Totals Me. Doc. inserts Discards* 0 67	TUIAI	140	32	125	102	09	43	13	- 35	0	90	07	U	032
May Jun Jul Aug Sep Oct Nov Dec Jan Feb Mar Apr Totals Duplicates 43 125 55 12 50 39 55 13 58 65 69 53 637 Me. Doc. inserts 23 0 0 0 0 0 17 0 0 0 440 20 355 19 0 7 13 10 77 145 163 3 9 821 Total 91 486 77 12 64 54 72 109 206 233 73 62 1539 Total 91 486 77 12 64 54 72 109 206 233 73 62 1539 Me. Doc. inserts Duplicates Nay Jun Jul Aug Sep Oct Nov Dec Jan Feb Mar Apr Totals Me. Doc. inserts Discards* 0 67		FY 200	4											
Me. Doc. inserts 43 125 55 12 50 39 55 13 58 65 69 53 637 Duplicates KREF Inserts 5 6 3 0 7 2 7 2 3 5 1 0 41 Z3 0 0 0 0 0 17 0 0 0 41 Z3 0 0 0 0 0 17 0 0 0 40 Discards* 20 355 19 0 7 13 10 77 145 163 3 9 821 Total 91 486 77 12 64 54 72 109 206 233 73 62 1539 Fy 2005 May Jun Jul Aug Sep Oct Nov Dec Jan Feb Mar Apr Totals 41 79 52 45 38 24 24 33 66 62 47 54 565 0 17 0 0 0 0 0 0			-	Jul	Aua	Sep	Oct	Nov	Dec	Jan	Feb	Mar	Apr	Totals
Duplicates 5 6 3 0 7 2 7 2 3 5 1 0 41 23 0 0 0 0 0 0 17 0 0 0 40 20 355 19 0 7 13 10 77 145 163 3 9 821 Total 91 486 77 12 64 54 72 109 206 233 73 62 1539 FY 2005 Me. Doc. inserts 41 79 52 45 38 24 24 33 66 62 47 54 565 0 1 5 2 2 0 1 1 3 2 0 0 17 bupicates 0 1 5 2 2 0 1 1 3 2 0 0 17 trait 79 52 45 38 24 24 33	Me. Doc. inserts		125											
KREF Inserts 23 0 0 0 0 17 0 0 0 40 Discards* 20 355 19 0 7 13 10 77 145 163 3 9 821 Total 91 486 77 12 64 54 72 109 206 233 73 62 1539 FY 2005 May Jun Jul Aug Sep Oct Nov Dec Jan Feb Mar Apr Totals Me. Doc. inserts 15 2 2 0 1 1 3 2 0 17 0 38 0 0 0 0 0 0 0 38 0 67 29 96 7 13 2 122 7 2 4 11 360 Total 41 185 86 143 47 37 27 156 76 66 51 65 980 Me.														
Discards* 20 355 19 0 7 13 10 77 145 163 3 9 821 Total 91 486 77 12 64 54 72 109 206 233 73 62 1539 FY 2005 Me. Doc. inserts 41 79 52 45 38 24 24 33 66 62 47 54 565 0 1 5 2 2 0 1 1 3 2 0 0 17 KREF Inserts 0 38 0 0 0 0 0 0 38 0 0 0 0 0 38 0 0 0 0 0 38 0 0 0 0 0 38 0 0 0 0 0 38 0 0 0 0 38 0 0 0 0 38 0 0 0 0 0 38 36 <td></td> <td></td> <td>0</td> <td></td> <td></td> <td>-</td> <td></td> <td></td> <td></td> <td></td> <td></td> <td></td> <td>0</td> <td>40</td>			0			-							0	40
Me. Doc. inserts May Jun Jul Aug Sep Oct Nov Dec Jan Feb Mar Apr Totals Me. Doc. inserts 41 79 52 45 38 24 24 33 66 62 47 54 565 Duplicates 0 1 5 2 2 0 1 1 3 2 0 0 17 KREF Inserts 0 38 0 0 0 0 0 0 0 38 Discards* 0 67 29 96 7 13 2 122 7 2 4 11 360 Total 41 185 86 143 47 37 27 156 76 66 51 65 980 FY 2006 May Jun Jul Aug Sep Oct Nov Dec Jan Feb Mar Apr Totals Me. Doc. inserts 60 89 32 35			355											
Me. Doc. inserts May Jun Jul Aug Sep Oct Nov Dec Jan Feb Mar Apr Totals Me. Doc. inserts 41 79 52 45 38 24 24 33 66 62 47 54 565 Duplicates 0 1 5 2 2 0 1 1 3 2 0 0 17 KREF Inserts 0 38 0 0 0 0 0 0 0 38 Discards* 0 67 29 96 7 13 2 122 7 2 4 11 360 Total 41 185 86 143 47 37 27 156 76 66 51 65 980 FY 2006 May Jun Jul Aug Sep Oct Nov Dec Jan Feb Mar Apr Totals Me. Doc. inserts 60 89 32 35		<u></u>												
Me. Doc. inserts May Jun Jul Aug Sep Oct Nov Dec Jan Feb Mar Apr Totals Me. Doc. inserts 0 1 5 2 2 0 1 1 3 2 0 0 17 MREF Inserts 0 1 5 2 2 0 1 1 3 2 0 0 17 0 38 0 0 0 0 0 0 0 0 38 0 67 29 96 7 13 2 122 7 2 4 11 360 Total 41 185 86 143 47 37 27 156 76 66 51 65 980 Fy 2006 Me. Doc. inserts 0 0 0 0 0 0 0 0 2 0 0 0 2 0 0 0 2 0 0 0 0	Total	91	486	77	12	64	54	72	109	206	233	73	62	1539
Me. Doc. inserts May Jun Jul Aug Sep Oct Nov Dec Jan Feb Mar Apr Totals Me. Doc. inserts 0 1 5 2 2 0 1 1 3 2 0 0 17 MREF Inserts 0 1 5 2 2 0 1 1 3 2 0 0 17 0 38 0 0 0 0 0 0 0 0 38 0 67 29 96 7 13 2 122 7 2 4 11 360 Total 41 185 86 143 47 37 27 156 76 66 51 65 980 Fy 2006 Me. Doc. inserts 0 0 0 0 0 0 0 0 2 0 0 0 2 0 0 0 2 0 0 0 0														
Me. Doc. inserts 41 79 52 45 38 24 24 33 66 62 47 54 565 Duplicates 0 1 5 2 2 0 1 1 3 2 0 0 17 KREF Inserts 0 38 0 0 0 0 0 0 0 0 0 0 0 0 0 38 0 <th></th> <th></th> <th>-</th> <th></th> <th></th> <th></th> <th></th> <th></th> <th><u> </u></th> <th></th> <th></th> <th></th> <th></th> <th></th>			-						<u> </u>					
Duplicates 0 1 5 2 2 0 1 1 3 2 0 0 17 KREF Inserts 0 38 0<														
KREF Inserts 0 38 0 <						-								
Discards* 0 67 29 96 7 13 2 122 7 2 4 11 360 Total 41 185 86 143 47 37 27 156 76 66 51 65 980 FY 2006 Me. Doc. inserts Duplicates KREF Inserts Discards* May Jun Jul Aug Sep Oct Nov Dec Jan Feb Mar Apr Totals	-		-				-		-			-	-	
Total 41 185 86 143 47 37 27 156 76 66 51 65 980 FY 2006 Me. Doc. inserts Duplicates KREF Inserts Discards* May Jun Jul Aug Sep Oct Nov Dec Jan Feb Mar Apr Totals														
Me. Doc. inserts May Jun Jul Aug Sep Oct Nov Dec Jan Feb Mar Apr Totals Me. Doc. inserts 60 89 32 35 35 21 34 27 46 47 50 49 525 Duplicates 0 0 0 0 0 0 0 0 2 Discards* 28 160 20 181 28 1 66 26 2 340 28 1 881	Discards	0	67	29	96	1	13	Z	122	1	Ζ	4	11	360
Me. Doc. inserts May Jun Jul Aug Sep Oct Nov Dec Jan Feb Mar Apr Totals Me. Doc. inserts 60 89 32 35 35 21 34 27 46 47 50 49 525 Duplicates 0 0 0 0 0 0 0 0 2 Discards* 28 160 20 181 28 1 66 26 2 340 28 1 881	Total	11	185	86	1/3	17	37	27	156	76	66	51	65	980
May Jun Jul Aug Sep Oct Nov Dec Jan Feb Mar Apr Totals Me. Doc. inserts 60 89 32 35 35 21 34 27 46 47 50 49 525 Duplicates 0 0 0 0 0 0 0 0 2 0 0 0 2 2 0 0 0 2 2 0 0 0 0 2 2 0 0 0 0 2 2 0 0 0 0 2 2 0 0 0 0 2 2 0 0 0 0 2 2 0 0 0 0 2 2 0 0 0 0 0 0 0 0 0 0 0 0 0 0 0 0 0 0 <td< td=""><td>Total</td><td></td><td>105</td><td>00</td><td>145</td><td> /</td><td>57</td><td>21</td><td>150</td><td>10</td><td>00</td><td>51</td><td>05</td><td>300</td></td<>	Total		105	00	145	/	57	21	150	10	00	51	05	300
May Jun Jul Aug Sep Oct Nov Dec Jan Feb Mar Apr Totals Me. Doc. inserts 60 89 32 35 35 21 34 27 46 47 50 49 525 Duplicates 0 0 0 0 0 0 0 0 2 0 0 0 2 2 0 0 0 2 2 0 0 0 0 2 2 0 0 0 0 2 2 0 0 0 0 2 2 0 0 0 0 2 2 0 0 0 0 2 2 0 0 0 0 2 2 0 0 0 0 0 0 0 0 0 0 0 0 0 0 0 0 0 0 <td< td=""><td></td><td>FY 200</td><td>6</td><td></td><td></td><td></td><td></td><td></td><td></td><td></td><td></td><td></td><td></td><td></td></td<>		FY 200	6											
Me. Doc. inserts 60 89 32 35 35 21 34 27 46 47 50 49 525 Duplicates 0 0 0 0 0 2 0 0 0 0 2 KREF Inserts 0				Jul	Aua	Sep	Oct	Nov	Dec	Jan	Feb	Mar	Apr	Totals
Duplicates 0 0 0 0 0 0 0 2 0 0 0 2 KREF Inserts 0	Me. Doc. inserts	,												
KREF Inserts 0 <t< td=""><td></td><td></td><td></td><td></td><td></td><td></td><td></td><td></td><td></td><td></td><td></td><td></td><td></td><td>2</td></t<>														2
Discards* 28 160 20 181 28 1 66 26 2 340 28 1 881			-								-	-		0
									_	_				881
Total 88 249 52 216 63 22 102 53 48 387 78 50 1408		<u></u>											I	
	Total	88	249	52	216	63	22	102	53	48	387	78	50	1408

* Discards are uncataloged items which are no longer needed (e.g. newsletters). They are tallied in the same way as the inserts and duplicates.







Maine State Documents cataloged in FY2006

Sorted by major department

Call #	Issuing Body	Vol.
A 13	U.S.Dept. of Agri., Forest Service, Northeastern Research Station	1
A 21	Arts Commission	3
A 27	Agriculture, Food & Rural Resources, Bureau of	7
A 79	Arts Commission, Maine	3
A 89	Attorney General, Dept. of the	4
A 91	Audit, Dept. of	1
A 95	Augusta Mental Health Institute	2
B 25	Barbering & Cosmetology	1
B 96	Business, Occupational and Professional Regulation, Dept. of	11
C 60	Compensation commission, State	2
C 61	Community Services, Division of (?)	1
C 62	Commission of Community Service	2
C 75	Corrections, Department of	1
C 78	Courts, Administrative office of the	3
C 79	Criminal Justice Academy, Maine	1
D 103	Office of Geographic and Information Systems, Maine	1
D 31	Defense and Veterans' Services, Dept. of	2
E 16	Economic Growth Council	1
E 21	Education, Dept of	7
E 45	Electricians' Examining Board	1
	Employee Assistance Program	
E 54		1
E 55	Employment Security, Bureau of	1
F 55	Finance Authority of Maine	1
F 75	Forest Service, Maine	1
G 53	Governmental Ethics and Election Practices, Commission of	1
G 72	Governor, Office of	3
H 22	Harness Racing Commission, State	2
H 32	Maine Health Data Organization	1
H 40	Human Services, Dept. of	5
H 60	Human Rights Commission, Maine	7
H 81	Housing Authority, State	2
I 48	Information Technology, Office of	3
154	Inland Fisheries and Wildlife, Dept. of	11
159	Insurance, Bureau of	14
L 12	Labor, Department of	2
L 24	Land & Water Resources Council, Maine	1
L 27	Land Use Regulation Commission	5
L 30	Law & Legislative Reference Library	3
L 33	Policy and Legal Analysis, Office of	1
L 36	Legislative Finance Officer	4
L 40	Legislature	1
L 41	Legislative Committees	8
L 69	Library, Maine State	2
L 72	Licensing and Registration, Office of	1
L 88	Loring Development Authority of Maine	2
M 41	Manufactured Housing Board	1
M 43	Marine Resources, Dept. of	3
M 55	Mental Health and Mental Retardation, Dept. of	1
P 23	Parks and Lands, Bureau of	6
P 46	Human Resources, Bureau of	4
P 49	Pesticides Control, Board of	1
P 53	Pharmacy, Maine Board of	2
P 69	Planning Office, State	7
P 73	Podiatric Medicine, Board of	1
P 76	State Police, Bureau of	1

P 97	Public Utilities Commission	2
R 43	Retirement System, Board of Trustees of the Maine State	2
R 60	Radiologic Technology Board of Examiners	1
S 82	Secretary of State, Dept. of	3
S 89	Substance Abuse, Office of	4
T 23	Taxation, Bureau of	5
T 76	Transportation, Dept. of	4
T 94	Turnpike Authority, Maine	3
W 58	Workers' Compensation Board, Maine	7

Total (standard department/bureaus)

197

Maine State Documents cataloged in FY2005 Sorted by divisions

Call #	Issuing Body	Vol.
A 21/1	Employee Relations, Bureau of	2
A 21/2	Administrative and Financial Services, Central Fleet Management	1
A 27/1	Animal Health and Industry, Maine Div. Of	4
A 27/4	Agriculture, Food & Rural Resources, Div. Of Quality Assur. & Reg.	1
B 96/2	Nursing Home Administrators Licensing Board	1
D 31/1	Maine Emergency Management Agency (?)	1
E 21/3	Division of Special Education, Dept. of Educational & Cultural Serv.	6
E 55/1	Economic Analysis and Research	13
E 58/1	Air Quality, Bureau of	1
E 58/2	Land & Water Quality, Bureau of	5
E 58/4	Remediation & Waste Management Bureau of	2
F 75/2	Insect & Disease Management Div.	2
G 72/2	Children's Cabinet, Maine	1
G 72/3	Governors Office of Health Policy & Finance (?)	2
H 40/1	Child & Family Services, Bureau of	1
H 40/2	Health, Bureau of	14
H 40/5	Elder & Adult Services, Bureau of	1
H 40/10	Child Care and Head Start, Office of	1
I 59/1	Consumer Health Care, Div. of	1
L 12/6	Labor Standards, Bureau of	4
L 12/9	Division of Deafness	1
L 41/2	Maine. Legislature. Office of Program Eval. and Gov. Acountability	3
P 69/7	Waste Management & Recycling Program	1
P 96/5	Emergency Services Communication Bureau, Maine (?)	1
T 76/1	Transportation, Department of Research Section	4
T 76/3	Transportation, Dep. of Planning, Research & Community Services	9
T 76/6	Accidents Records Section (?)	1

TOTAL (subdivisions)

84

FY2006	FY2005	FY2004	FY2003		
281	503	737	544		

TOTAL (all)

Items cataloged from May 1, 2005 through April 30, 2006

Top 12 Cataloged Maine	Government Documents
-------------------------------	----------------------

Call #	Issuing Body	Vol.
H 40/2	Health, Bureau of	14
I 59	Insurance, Bureau of	14
E 55/1	Economic Analysis and Research	13
B 96	Business, Occupational and Professional Regulation, Dept. of	11
I 54	Inland Fisheries and Wildlife, Dept. of	11
T 76/3	Transportation, Dep. of Planning, Research & Community Services	9
L 41	Legislative Committees	8
A 27	Agriculture, Food & Rural Resources, Bureau of	7
E 21	Education, Dept of	7
H 60	Human Rights Commission, Maine	7
P 69	Planning Office, State	7
W 58	Workers' Compensation Board, Maine	7

